Cynthia Dimitrijevec

Here is what I'm finishing up. Sewing houses into rows now & adding white sashing & borders. Called City Stitcher by **Scottie Dog** Quilts; 69x81. Purchased as a kit.



Cynthia Dimitrijevec

Log Cabin wall hanging I just finished.



Marna Balazar

3 views of this log cabin quilt. Front, back, closeup. Free motion quilted pinecones and pine branches.




Marna Balazar

3 views of this log cabin quilt. Front, back, closeup. Free motion quilted pinecones and pine branches.



Marna Balazar

3 views of this log cabin quilt. Front, back, closeup. Free motion quilted pinecones and pine branches.



Chari Cure

This is a mystery quilt Sparkle from Bear Creek. Need to find the binding.



Becky Kopicko


I finished another UFO.

This is a Kim Diehl pattern from the book Simple Graces. I picked up the unfinished center design somewhere years ago. Finally got the center finished & the borders added, & the quilting done. Now it will hang in my living room.



Linda Mumby

This is the finished quilt from all of the pieces Linda showed us last month.



Linda Mumby

Another view of the finished quilt from all of the pieces Linda showed us last month.



Linda Mumby

UFO that I had never finished.



Linda Kinney-Koziol

"Happy Thoughts " a quilt design I found on Pinterest. I used Stacy lest Hsu fabric line, "The Sea and Me", and pieces from my stash. This is the second time I have used this pattern for a baby quilt and it's my new favorite. Quilting done by Karen Trumble.



Kitchen Aid mixer cover made for my Daughter. Pattern by Annie.



Another view of the Kitchen Aid mixer cover made for my Daughter. Pattern by Annie.



Bonnie Hunter
mystery top finished!
I would not have
attempted this if I
saw all the pieces it
took to create it! But
by doing a little at a
time I am so happy
with the finished top!




My 5th (I believe) H2O water bottle bag! Pattern by Annie.



Mine craft quilts for my 2 Grandsons! Of course I had to make pillowcases to go with the quilts! Long arm quilting by Dawn Fowler.




Mine craft quilts for my 2 Grandsons! Of course I had to make pillowcases to go with the quilts! Long arm quilting by Dawn Fowler.




Tina Robbins

I have always liked the look of the wedding ring quilt. I made this for my son and his wife. I received a lot of help from a quilting friend, that also quilted it for me.



Tina Robbins

Another view of the wedding ring quilt I made for my son and his wife. I received a lot of help from a quilting friend, that also quilted it for me.



Lu Ann Hammond

This one is in remembrance of my brother who loved giraffes, the lilacs for my mom who always had beautiful lilacs, and the deer for my dad, the hunter. I made that one before I knew about points, and squaring up, etc.



Lu Ann Hammond

I made this for myself when I retired.

